

SUSTAINABILITY REPORT



Executive Summary





TABLE OF CONTENTS

To be directed to a specific chapter, click on its title

- .01 Message from the CEO
- .02 Tupy
- .03 Strategy
- **.04** Governance, Integrity and Ethics
- **.05** Social Impact
- **.06** Environmental Agenda
- .07 Credits

This is an interactive document. To return to the main menu, click on the icon located at the top right corner of each page.

INTRODUCTION

This document is an executive summary of our 2023 Sustainability Report. It includes our main financial, social, environmental and governance highlights for the period between January 1 and December 31, 2023. The content covers our operations in Brazil and abroad.

More detailed information can be found in our Sustainability Report, which was prepared in accordance with the 2021 Standards of the Global Reporting Initiative (GRI) and the guidelines of the International Framework for Integrated Reporting (IIRC), issued by the Value Reporting Foundation. It also considers disclosure topics and metrics from the Sustainability Accounting Standards Board (SASB) for the Metals & Mining and the Industrial Machinery & Goods industries, as well as the recommendations of the Task Force on Climate-related Financial Disclosures (TCFD).

Questions and suggestions can be sent to dri@tupy.com.br, and more information can be found on Tupy's Investor Relations website.







.01 MESSAGE FROM THE CEO

In 2023, Tupy celebrate its 85th anniversary. Throughout our history, we have developed new skills, which enabled the launch of new products. Looking back at our journey, one key element has never changed: our appreciation for knowledge.

This is how we have done it over the last eight decades and how we plan to take our company into the future: by dedicating ourselves to studying and understanding the world's challenges. Based on that, we will continue to develop technologies, products and services to solve them, while leveraging our skills, which have been expanded through acquisitions important milestones in our evolution.

There is increased demand for energy, basic infrastructure—water, sanitation, electricity, decent and safe housing, health—and food production and distribution. All these essential needs are met by machines, vehicles and other equipment with which we are directly linked, in Brazil and abroad. To be competitive in this market, we must offer economic, scalable and cleaner solutions, contributing for viable decarbonization and a fair energy transition.

To achieve that, we continuously invest in technological innovation. In with regard to materials engineering, for example, we have developed increasingly lighter metal alloys, which have enabled the reduction of the weight of structural components and, consequently, engines, saving fuel and reducing emissions.

Considering a multi-fuel future, we investe in <u>Research & Development</u> in the areas of biofuels, hydrogen and the circular econor a model that has been the basis of the company's traditional business of transforr society's waste into high-value-added products. In 2023, 592,000 tonnes of met material were turned into cylinder blocks, heads and other structural components.

With the acquisition of MWM, whose indic are included in this Report, our offering of This attention to people extends to our services and products to drive decarbonization community, through investments in social expanded not only in quantity, but also in impact initiatives; to our suppliers, by training impact. For agribusiness, for example, in and recognizing them for their performance; addition to supplying engines for tractors and to the partners with whom we collaborate to continue to innovate. These are universities, and agricultural machines, motor pumps, generator sets and spare parts, we introduced research institutes, other companies and the concept of Bioplants, a complete and startups that enrich our innovation ecosystem. circular solution that brings clean energy, This entire network also contributes for the evolution of production processes, with emphasis on those related to environmental

renewable fuel, green carbon dioxide and organomineral fertilizer to rural producers in different regions of the country. management. With a range of products Through our various products and services, and services that help reduce impact on the environment, it is essential that we are we help to facilitate the use of available and sometimes wasted energy. And we also diligent when it comes to our operations as continue to look to the future, investing in well. The continuous improvement to which we have dedicated our efforts has produced technologies that are not yet mature—such as battery recycling and the use of hydrogen as good results. One example is our Greenhouse fuel—but that could be relevant in the future. Gas (GHG) intensity indicator which, in 2023,



Id	in a low-carbon economy, and generate new sources of revenue for the company.
	sources of revenue for the company.
ed	We help improve quality of life not just through
f	our products. This is something we care about
my,	across our entire value chain, as we consider
	our social and environmental impact. In 2023,
ming	we took an important step to learn more about
	Tupy's more than 20,000 employees through
tallic	our first <u>Diversity Census</u> . Based on the results,
	we will be able to implement initiatives to
	help create an increasingly healthier, safer and
	more inclusive environment.
cators	
-	

was 40% lower than the global average for the steel sector.

This transformation that we have experienced in the company's business and culture has only been possible thanks to the commitment of our people, to whom I am very grateful. Despite a very challenging year, our teams managed to achieve significant results, leading to the highest net revenue (R\$11.4 billion) and net profit (R\$517 million) in our company's history.

I invite you to read our Sustainability Report and learn more details about these challenges, achievements and investments that drive us to be a different company every day. We are transforming and building our future.

Fernando Cestari de Rizzo, CEO







.02 A TUPY

ABOUT US

We are Tupy, a Brazilian multinational company with an 86-year history. We develop and produce essential structural components of machines, vehicles and equipment that are used by the transportation and freight sectors (including all modes), as well as the maritime, infrastructure, power generation and agribusiness segments. Our products and solutions help improve people's quality of life, enabling access to basic sanitation services, drinking water, food production and distribution, and global trade.

We offer machining, assembly, technical validation and engineering services related to these areas, which were expanded with the acquisition of MWM at the end of 2022. We enhanced our energy and decarbonization portfolio by adding biogas and biomethane engines and generators, evolving into complete and customized solutions that include waste management, biofuel generation, electricity, organomineral fertilizer and green carbon dioxide. We operate in the replacement market, through an authorized network of resellers located throughout Brazil, and also produce and sell vessel propulsion systems to the maritime industry.

We are a team of 21,112 people who are committed to the mission of providing high-value products and solutions. We abide by principles of customer focus, integrity, transparency, health and safety, innovation, economic excellence, environmental protection and positive impact on communities.



Learn more about our products and solutions at <u>Tupy</u> and <u>MWM</u>.



PRODUCT AND SOLUTION PORTFOLIO

Structural components

- Cylinder blocks and heads
- ► Engineering parts
- ► Castings

Manufacturing contracts

- Machining and assembly services
- ► Engineering services

Energy, agribusiness, decarbonization and new businesses

- Generator sets
- Vehicle conversion to biomethane and natural gas
- Solutions for the biogas chain based on organic waste from agriculture and livestock activities
- Lighting towers
- Motorized pumps
- Battery recycling being researched
- Hydrogen economy being researched

Distribution, replacement and hydraulics

- ► Spare parts
- Pipe fittings and continuous cast iron bars





WHERE WE OPERATE





Plants:

- ▶ Betim, Joinville e São Paulo¹ (Brazil)
- Saltillo e Ramos Arizpe (México)
- ► Aveiro (Portugal)

Offices:

- ► Arnhem¹ (Netherlands)
- Detroit (United States)
- Munich (Germany)
- ► São Paulo (Brazil)
- ► Turin (Italy)

Central and South America

17



¹ Subsidiary


Europe



Africa, Asia and Oceania

2% of global sales





2023 HIGHLIGHTS



MANUFACTURED CAPITAL







FINANCIAL CAPITAL

R\$11.4 billion net revenue

R\$1.3 billion adjusted EBITDA

R\$517 million net profit

R\$829 million operating cash flow



HUMAN CAPITAL

21,112 direct employees

433,000 hours of training

R\$35 million invested in workplace safety



INTELLECTUAL CAPITAL

R\$84.4 million invested in Research & Development (up 130% compared to 2022)

128 startups registered for ShiftT's third selection |and acceleration cycle (up 50% compared to 2022)

17 partnering research and technology institutes

Highlighted in the Brazilian National Innovation Award from the National Confederation of Industry



SOCIAL CAPITAL

5,671 active suppliers

R\$2.8 million invested in social impact initiatives

2,123 hours dedicated to voluntary work

18,676 people impacted by social initiatives

R\$11.2 billion added to the economy



NATURAL CAPITAL

R\$52 million

invested in environmental initiatives

95% of the metal material used comes from recycling

1.1 million tonnes of recycled waste

83% of the water used comes from reuse





MATERIALITY

In 2023, we reviewed the topics identified as material for the sustainable management of our business, thus aligning the content of the Sustainability Report with business priorities and the perceptions of our main stakeholders. At the end of the process, we identified the same material topics—three environmental, five social and three governance topics — that had been prioritized in the previous assessment, carried out in 2022.



AWARDS AND RECOGNITION

exame.

Best and Largest 2023 – We moved up 25 positions in the 2023 Best and Largest ranking organized by Exame magazine in partnership with IBMEC, placing 9th in the list of best companies in Brazil in the Steel, Mining and Metallurgy sector.



Valor Inovação – We place 4th in the Capital Goods category of the Valor Inovação ranking, by the Valor Econômico newspaper, which lists the 150 most prominent companies in the segment.



National Innovation Awards – We were one of the three companies recognized by the National Industry Confederation with the National Innovation Awards, in the Large Companies – Product Innovation category.



Santa Catarina Innovation Award – Our Ultralight Iron Technology case study won the 2022 Santa Catarina Innovation Award – Professor Caspar Erich Stemmer – in the Product Innovation – Industrial Design category, from the Santa Catarina State Research and Innovation Support Foundation.



Ranking 100 Open Startups 2023 – Our work to connect and promote startups was recognized by 100 Open Startups 2023. We ranked 8th in the Top 10 list of companies in the Mining and Metals category, among 5,348 corporations evaluated.



American Foundry Society Awards – We received the Howard F. Taylor Award, granted by the American Foundry Society, an organization that represents the global foundry sector.



Exame Best ESG – For the second year in a row, we were recognized by Exame magazine as one of the Best in ESG in the Capital Goods and Electronics category.



Zero Waste Certification – Our São Paulo site (BR) earned Zero Waste certification based on the Zero Waste International Alliance methodology.





ESG SCORES

We are evaluated by agencies that analyze and rate companies according to their environmental, social and governance risks. This helps us understand the market's perception of our ESG strategy and practices, which helps to continuously improve our management. One example was the seven-point increase in our score from S&P ESG Ratings, which was above the average of 21 within the Capital Goods/Electrical Machinery and Equipment. Also, our classification by Sustainalytics went from high risk (scores between 30 and 40) in 2021 to low risk (scores between 10 and 20). Our MSCI rating was also upgraded to BB.

	2021	2022	2023	Evolution
	31.0	18.8	16.9	1
MSCI	CCC	В	BB	1
S&P Global Ratings	4	31	38	1
	С	С	С	\leftrightarrow
SILVIE 2023 COURTS Substantial	NA	NA	Silver (60)	1

KEY INDICATORS



ENVIRONM

Greenhouse (tonne of CO₂ Greenhouse C tonne of CO₂ Greenhouse (Greenhouse C Particulate m Percentage of in the process Percentage of



SOCIAL

Number of er Percentage of Health and sa Average num Number of pe Social investm Volunteer hour Value added Recall incider



Percentage of Percentage of Taxes and cor Investments

measure of production.

³ Decrease due to the inclusion of the São Paulo (BR) site and increased water withdrawal at the Ramos Arizpe (MX) site caused by its expanded operations. ⁴ On January 1, 2023, the Shareholders' Agreement filed at the company's headquarters expired, freeing all members of the Board of Directors from voting according to guidance from shareholders. Subsequently, the Ordinary General Meeting held on April 28, 2023, which elected the members of the Board of Directors for the 2023-2025 cycle, recognized that all elected directors meet the independence criteria, in compliance with B3 – Brazil Stock Exchange and Over-the-Counter Market Novo Mercado's regulations.

INDICATOR	Unit	2021	2022	2023
IENTAL				
Gas (GHG) emissions intensity —scopes 1 and 2— in 2 equivalent per tonne of product	tCO ₂ /tonne iron	1.30	1.08	1.17 ^{1,2}
Gas GHG) emissions intensity —scopes 1 and 2— in 2 equivalent by revenue	tCO ₂ /R\$ thousand	0.09	0.07	0.07
Gases (GHG) —scope 1	tCO ₂	482,270	560,102	560,113
Gases —scope 2	tCO ₂	220,281	196,159	187,596
natter	t MPT/tonne iron	0.00199	0.00114	0.00093
of metal material from recycled sources used ss	%	97	93	95
of water reuse in the process	%	73	93	833
employees	Number	15,681	19,155	21,112
of women at the company	%	8.28	8.04	9.06
safety rate index (frequency rate)	Number	13.36	13.96	9.89
nber of hours of training per employee	Number	29.7	20.6	20.9
people benefited by social investment	Number	15,000	19,200	18,676
ment	R\$	146,808	2,119,199	2,888,720
urs	Number	900	970	2,123
l to the economy	R\$ billion	6.8	9.8	11.2
ents	Number	0	0	0
NCE				
of women in the Board of Directors	%	33.3	33.3	22.2
of independent members	%	33.3	33.3	1004
ontributions	R\$ million	318.8	698.5	633.5
in Research & Development	R\$ million	25	36	84.4
a subsidiary MWM do Prasil was not included in the calculation since	a it doos not have a some	on donominato	r regarding unit o	f

¹ The São Paulo subsidiary, MWM do Brasil, was not included in the calculation, since it does not have a common denominator regarding unit of

² The increase in emissions intensity was due to an 8% reduction in equivalent production.





.03 STRATEGY

LONG-TERM VISION

Recognizing global challenges and considering climate threats, we remain committed to working in the food production and distribution value chain, in access to basic sanitation and drinking water, and in viable decarbonization to, consequently, improve people's quality of life. Also, in line with trends in the sectors where we operate, we seek to take advantage of the growing demand for efficient and sustainable trucks and machines, and advance in the machining of cylinder blocks and heads and in the assembly of complete engines.




We believe that we can contribute to the future, while also changing the world now. To do so, we allocate our technological investments to three focus areas:

Increase the overall energy efficiency of equipment for which we supply components or systems.

Leverage available and wasted energy sources.

Research new technologies with potential to be more efficient in the long term.



STRATEGIC DRIVERS

2

Capture synergies and reduce costs

We plan to increase our production capacity by using sustainable raw materials, leveraging synergies with suppliers and customers, and achieving economies of scale through our recent acquisitions and global presence.

Add value to our base through machining and assembly

We strive to provide complete solutions to our customers, enabling them to add value to foundry products.

Take advantage of viable and available energy sources

We develop decarbonization solutions that leverage the existing capital goods structure, combining different fuels and cleaner energy sources that are often wasted, such as biogas, biodiesel, biomethane, ethanol, natural gas, hydrogen and HVO (hydrotreated vegetable oil, a type of "green" diesel).

Increase the energy efficiency of products

We help our customers increase their energy efficiency through our engineering and metallurgy solutions. This includes the production of more sustainable engines, which lead to reduced Greenhouse Gas emissions and costs.







TUPY'S PARTICIPATION IN B20

En 2023, our CEO, Fernando Cestari de Rizzo, represented the Brazilian private sector in B20 — a discussion forum that connects G20 with the global business community — as co-chair of the Technology, Innovation and R&D taskforce. In addition to this taskforce, eight other working groups were formed to draft recommendations to G20. Rizzo has been appointed chair of the Digital Transformation taskforce for the year 2024, when Brazil will host both the B20 and the G20 annual meetings.

R&D, INNOVATION AND DIGITAL TRANSFORMATION

Research and Development

In 2023, we invested R\$84.4 million in research and development projects, in areas that have synergy with our strategic plan. Among the projects under development, the following stand out:

Ultralight Iron Technology

Enables the production of structural parts in cast iron that have the same weight as aluminum. The technology is being developed in partnership with the automotive engineering companies Ricardo PLC (United Kingdom) and SinterCast (Sweden). In 2024, these developments are expected to progress toward commercial projects to introduce the technology into the market.

Compared to aluminum, Ultralight Iron has:

- ► Same weight
- Lower level of noise and vibration
- 50% lower CO2 emissions during production
- Approximately 25% lower cost



$\overline{\mathbb{V}}$

Technologies for Hydrogen Engine

Converts truck engines from diesel to hydrogen, a sustainable alternative for heavy vehicles. The project is being developed in partnership with AVL, an Austrian automotive engineering company, and Westport, a Canadian fuel injection systems company. In 2023, we signed a contract with MAN to become an exclusive supplier of structural components for hydrogen combustion trucks. This solution is scheduled to be available in the market starting in 2025. Some of the advantages already identified include:

- Lower cost and increased efficiency under high loads
- ► Tolerance to the use of non-pure hydrogen
- Superior durability compared to all other zero-carbon solutions
- Thermal efficiency of 50.5% compared to 47.6% in diesel engines
- ▶ Increase in power, from 475 kW to 537 kW

Biomass Briquettes

Biomass briquettes are being tested to replace mineral material in foundry furnaces, to reduce the carbon footprint of the production process. The project is being carried out in partnership with the SENAI Institute for Biomass Innovation (SENAI-MS), University of São Paulo and Federal University of Rio Grande do Sul. Testing will continue in 2024 for the future industrial development of the technology.

Technology Readiness Level (TRL)



Battery Recycling

This project is based on hydrometallurgy, a chemical process that uses less energy and enables increased reuse of materials compared to the conventional process (pyrometallurgy). It is being conducted in partnership with the Polytechnic School of the University



of São Paulo (USP), an Embrapii Tecnogreen site. Some of the advantages already identified include:

- ► More than 70% reduction in CO₂ emissions in the process
- ▶ Recovery rate of high purity rare metals of more than 90%

Technology Readiness Level (TRL)





Technology Readiness Level (TRL)



Innovation Shift by Tupy



Our startup accelerator, ShiftT, seeks to attract companies that have synergies with our business. In 2023, we selected four out of the 85 startups registered in our second acceleration cycle:

- ► **Microciclo** Use of biotechnology to regenerate waste foundry sand.
- ▶ **<u>nChemi</u>** Nanotechnology application to reduce wear in biomethane combustion engines.
- Ópera Dados Use of internet of things (IoT) sensors to monitor the quality of surface waters.
- Nanofábrica Manufacturing of foundry tools through additive manufacturing of polymers.





For our third cycle, started in 2023, we received 128 applications, a 50% increase compared to the previous cycle.

Nanofábrica startup team

Open Innovation Portal

Our platform connects the innovation ecosystem to our strategy. We share important business challenges to attract proposals for viable solutions, which are analyzed and, when approved, taken to a proof-of-concept phase and subsequent implementation.

INNOVATION PORTAL RESULTS

142 proposals received since 2021, 60 of them in 2023



8 proofs of concept/tests

Actors involved:

44% startups

30% research institutes

20% technology companies

6% internal employees

Topics considered: microbiology; radioscopy; nanomaterials; briquetting; decarbonization; digital transformation; data analysis



Click <u>here</u> to visit out Open Innovation Portal

Digital Transformation

In 2023, we invested R\$ 23 million in more than 35 digital transformation projects, focused on eight strategic pillars: operations, asset management, sustainability, technological leadership, people and knowledge, quality, customers and business management. We prioritized technologies that allow us to enjoy the benefits of industry 4.0 and digitalization.

COLLABORATIVE ROBOTS

At our Joinville (BR) site, we started using a cobot to mark the serial number of parts by laser, avoiding repetitive work and accelerating the industrial process. Developed in partnership with Occupational Safety, it has a disarming system that allows it to work side by side with employees without the risk of accidents.





SOLUTIONS FOR DECARBONIZATION

Bioplants

We design, build and operate bioplants in which organic waste from the food production chain is transformed into renewable energy and fertilizers. We also develop, produce and sell equipment and solutions that use biofuels.



PRIMATO

Pig farming waste will produce renewable fuel, electricity, organic mineral fertilizer and green carbon dioxide in a treatment plant that we are building at the Primato agricultural cooperative, in Ouro Verde do Oeste, in the state of Paraná (BR). The complete project will have two similar phases, in which more than 1.2 million liters of waste will be collected from 27 cooperatives daily, involving a total of 65,000 animals. The Bioplant will:

- Extract 12,650 m³ of biogas from biodigesters daily, which would be enough to generate 6,850 m³ of biomethane per day to fuel 33 cooperative trucks, currently powered by diesel, or generate 760 MWh of electricity per month, to be used by the cooperative.
- Produce 4,560 m³ of CO₂ daily, as a result of biomethane purification, to replace fossil-based CO₂ used in the internal process of meat-packing companies in the region.



On addition to creating direct and indirect jobs, our Bioplant projects prevent the emission of approximately 63,000 tonnes of CO₂ per year, the equivalent of more than 500,000 trees, with a direct impact on the emissions inventories of our partnering companies (scopes 1 and 2) and their customers (scope 3).


 Produce 10,000 tonnes of organomineral fertilizer per year from the organic waste solid fraction.

For cooperative members, the bioplant will increase productivity and family income, and reduce Greenhouse Gas (GHG) emissions. For Primato, it means lower costs and gains in product competitiveness, the use of renewable energy and biofuel, and the possibility of selling high-quality organomineral fertilizer.

RANCHO DA LUA FARM

The partnership includes the use of poultry farming waste to generate electricity for the property, which is located in Divinópolis, in the state of Minas Gerais (BR), and has approximately 500,000 egg laying chickens. The agreement also includes the sale of a potential 25,000 tonnes per year of organomineral fertilizer resulting from this process.







Vehicle Conversion

This solution consists of replacing original diesel engines of trucks and buses with new engines fueled by natural gas or biomethane. This enables vehicles to operate with similar torque, power and consumption compared to the original diesel engines, but with lower operating costs per kilometer. The advantages include:

- ▶ 85% of the original engine components are preserved
- ► Similar maintenance costs
- ► 20% quieter
- ▶ 95% reduction in Greenhouse Gas emissions with the biomethane option and 25% reduction with the natural gas option

Motorized Pumps for Agriculture

In 2023, we launched a motorized pump for irrigation and fertigation of agricultural crops fueled by biomethane. The pump has an integrated telemetry system and a smart system to replace the gas cylinder platform without having to interrupt the operation. Compared to diesel, biomethane motorized pumps provide:

- ▶ Up to 95% reduction in Greenhouse Gas (GHG) emissions
- ► More than 95% reduction in particulate matter emissions
- ► Self-sufficiency in the production of biomethane fuel by ethanol and sugar plants
- Lower operating cost

In places where biomethane is not available, a diesel option is offered.





More Sustainable Vessels

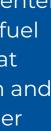
Brought to Brazil by MWM in 2023, OXE Diesel engines are a quantum leap in the alternative fuel movement to decarbonize the maritime sector. This solution demonstrates the intelligent use of a fuel with a lower carbon footprint and has other advantages, such as:

- ▶ 65% increase in autonomy
- ► 42% reduction in fuel consumption
- ► 35% reduction in CO₂ emissions
- ► Noise reduction
- Increased safety (less flammable)

TECHNOLOGICAL CENTER

We have the largest engine research and development center in Latin America, with multi-fuel capability and a structure that supports all phases of design and production. We bring together initiatives that already have practical application, such as energy generation, transportation and irrigation using agricultural and livestock waste, and other projects in development, such as technologies based on ethanol and hydrogen.















.04 GOVERNANCE, INTEGRITY AND ETHICS

Our governance structure is made up of the following decision-making, advisory and supervisory bodies: shareholders, Board of Directors, Supervisory Board, Advisory Committees (Audit and Statutory Risks; Strategy, Innovation and Sustainability; Finance and Investments; and Ethics and Conduct) and Statutory Board.



We are certified by Women on Board (WoB), an initiative supported by UN Women that recognizes organizations that create inclusive corporate environments in which women are part of Board of Directors or Advisory Councils.



¹ On January 1, 2023, the Shareholders' Agreement filed at the company's headquarters expired, freeing all members of the Board of Directors from voting according to guidance from shareholders. Subsequently, the Ordinary General Meeting held on April 28, 2023, which elected the members of the Board of Directors for the 2023-2025 cycle, recognized that all elected directors meet the independence criteria, in compliance with B3 – Brazil Stock Exchange and Over-the-Counter Market Novo Mercado's regulations.





are between 60 and 70 years old

Strategic Sustainability Vision

Our Strategy, Innovation and Sustainability Committee advises the Board regarding the definition of our strategic guidelines and the analysis of research and innovation initiatives and best practices related to sustainability, as well as the identification and monitoring of risks within its scope of work. The Board ensures that significant risks and relevant impacts are identified and communicated in a transparent and accurate manner, in a way that reinforces our commitment to corporate responsibility and business sustainability.



Click <u>here</u> to learn more about our governance structure, policies and commitments.






ETHICS AND INTEGRITY

We conduct our businesses and relationships with our stakeholders based on ethics and integrity and have policies that guide our work. We carry out regular activities to disseminate and raise awareness of the importance of ethical behavior. In 2023, 100% of employees received information and 6,000 received specific training on anti-corruption procedures and policies.



In 2023, we renewed our participation in the Business Pact for Integrity and Against Corruption, established by the Ethos Institute, to reinforce our commitment to integrity.



Ethics Channels

We have ethics channels that are managed by an independent, outsourced company and are available to all our stakeholders. Individuals filing complaints can chose to remain anonymous and are guaranteed confidentiality and non-retaliation.

513 complaints received and addressed

401 complaints resolved

190 complaints filed before 2023 and resolved during the year

For incidents that were considered substantiated or partially substantiated, 50 internal processes were revised, and the following measures were taken:

Internal audiences:

- 87 guidance feedback,
- 13 warnings,
- 7 suspensions and
- **21** terminations.

Suppliers:

5 notifications

Click <u>here</u> to learn about our Code of Ethics and to access the channels.





.05 SOCIAL IMPACT

PEOPLE

People are the foundation of our company. We value the contribution of each employee, offer opportunities for learning and growth, and want to be a space where people can evolve and implement their projects. In 2023, we expanded our training efforts and carried out 433,000 hours of training, and evaluated the performance of 91% of the total number of eligible employees.



¹At the end of 2023, we had 21,112 employees, 9.3% more than in December 2022, including 20,801 employees, 225 apprentices and 86 interns. We also had 2,276 contractors, totaling 23,388 individuals in our workforce.

OCCUPATIONAL HEALTH AND SAFETY


Protecting the health and safety of our employees is a non-negotiable value for us. In 2023, we invested R\$35 million in occupational safety, aimed primarily at process modernization; protection for machines and equipment; improvements to electrical installations and fire protection systems; and the acquisition of new equipment.

During the year, we had a 29% reduction in our accident frequency rate and a 45% reduction in high potential incidents compared to the previous year.

DIVERSITY AND INCLUSION

Our diversity and inclusion practices are strategic organizational guidelines that positively impact the business and are part of the annual targets of our statutory directors. Through them, we seek to create a welcoming work environment, ensuring fair treatment, access and equal opportunity for all.

Our main initiatives in 2023 included a Diversity Census, specific leadership training, rounds of discussion with underrepresented groups, and the development of a map of diversity and inclusion opportunities. We also developed a Diversity and Inclusion (D&I) Standard, which includes guidelines and commitments in this area.



OUR FOCUS ON DIVERSITY

Our guidelines aim to:

Attract diverse talent

Work on infrastructure improvements and conditions to guarantee universal access within the company

Develop diverse and inclusive leadership teams

Guarantee freedom to speak up

Ensure career opportunities

Guarantee the well-being of all employees

Create a psychologically safe environment



Our first Diversity Census gathered data to help the creation of policies, guidelines and affirmative action practices. The census had a 70% participation rate, totaling approximately 14,000 respondents, and enabled us to identify our employee population according to around 10 categories, including gender, sexual identity, race and ethnicity, marital status, family status, origin, disability status and generations.

The initiative also enabled us to evaluate our people's perception of our culture of inclusion, considering aspects such as respect and equality; opportunity to speak up; work routine; perceptions of and satisfaction with D&I practices; and trust in our ethics channels.

DIVERSITY CENSUS¹

Gender	
Male	83.5 %
Female	11.4%
Non binary	0.3%
Not declared	4.9 %








75% of immigrants are from South American countries

Race and ethnicity

	Brazil	México
• White	42 %	15%
Brown	35%	0%
Mixed-race ²	2%	37 %
Black	12%	3%
Indigenous	1%	7%
Asian	3%	3%
Not declared	5%	35%

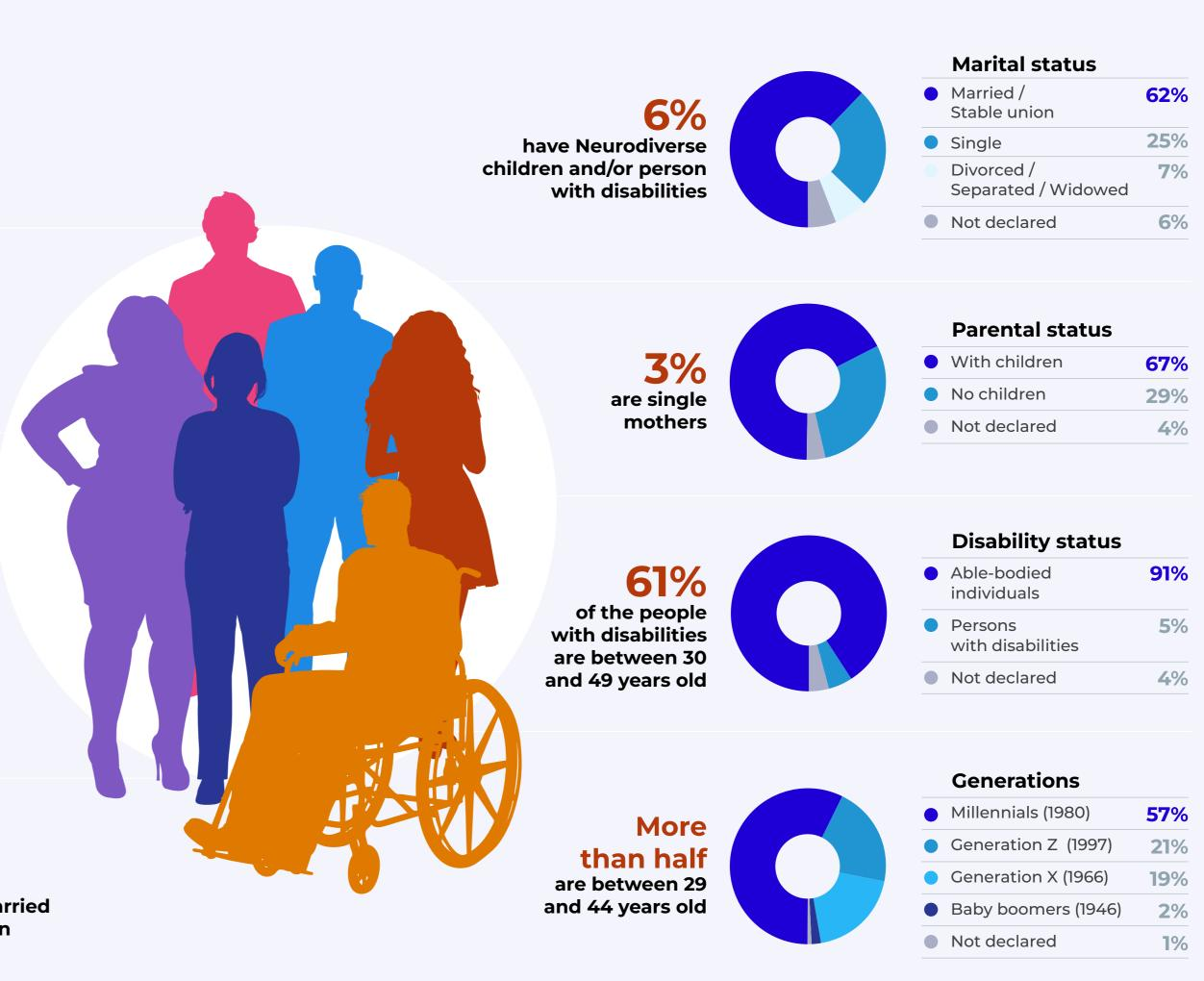
47%

Black and Brown population in Brazil



53% of the LGBTQIAP+ individuals are married or has stable union

¹ The gender and disability data presented are based on the total number of survey respondents (13,737) and not on the total number of employees, as reported on pages 16 of this Report ²Mixed-race: according to the Instituto Nacional de Estadística y Geografía (INEGI), from Mexico, are people of mixed ancestry, generally a combination of indigenous and European heritage. In Brazil, this racial-ethnic classification is not used. The respondents who declared themselves mixed-race in Brazil are of a different nationality.






SUPPLIERS

We have a Supplier Management Policy, a Supplier Manual and a Code of Ethics and Conduct, which cover, among other issues, child, forced and compulsory labor.

Our processes for selecting and registering new suppliers include steps to assess risks related to supply, quality and technical capacity. In 2023, for 25.3% of new suppliers, we also considered environmental criteria, according to the nature of the products supplied.



TRAINING ON SUSTAINABLE PRACTICES

In 2023, we trained more than 600 suppliers on the guidelines of our Code of Ethics and Conduct and on issues related to integrity. We also held the Sustainable Supply Chain workshop involving more than 40 companies in Brazil and Mexico. Information about our Integrity Program and our integrity, anti-corruption and anti-bribery policies were sent to 100% of our active suppliers.

5,671 active suppliers

24% local suppliers, near our sites

67% national suppliers (Brazil, Mexico and Portugal)

9% global suppliers





COMMUNITIES

We aim to leverage our positive impact on communities through the continued growth of private social investment. We support and develop projects focused on education, equity and inclusion, environment, and health and safety.

R\$2.8 million invested in social projects **18,676** people benefited from social initiatives 2,123 hours of volunteer work **R\$11.2 billion** injected into the economy¹

¹ This number was calculated considering: (1) inputs purchased from third parties; (2) employee wages, social charges, FGTS, profit sharing, management remuneration; and (3) federal, state and municipal taxes, fees and contributions.





.06 ENVIRONMENTAL AGENDA

We continuously implement initiatives to eliminate or minimize our impact on the environment. We strive to reduce the use of natural resources; invest in energy efficiency; and monitor air emissions and air quality, groundwater and surface water, noise levels at our sites, and waste generation and final disposal.

Our approach is guided by an Integrated Environmental Policy and an Environmental Management System (EMS), which has ISO 14001 certification in 100% of our sites.



In 2023, we invested R\$52 million in environmental control and monitoring systems, energy efficiency initiatives, technologies to improve the quality of air, soil and surface and underground water, and to increase the recirculation of effluents in our processes.

CIRCULAR ECONOMY IN ACTION

Material Recycling

Our main raw material is ferrous scrap, which comes from items discarded by people and by the metalworking and automobile industries, in addition to parts, machines and equipment. In 2023, we used 592,000 tonnes of this material. Per year, each tonne of scrap used in our processes prevents the emission of 1.2 tonnes of CO₂, since its carbon footprint is 92% smaller than pig iron, a metallic raw material produced from iron ore.

Our recycling numbers in 2023:

95% of all metal materials used to manufacture our products came from recycling

385,000 tonnes of waste foundry sand were transformed into new sand by the more than 10 regeneration facilities in our plants

100% of the metal chips generated in the machining process of our automotive components is compacted and transformed into raw material.

5,110 tonnes of CO₂ emissions prevented through the use of recycled coke

1.3 billion liters of water were saved through water reuse

807 tonnes of post-consumer packaging were recycled



Waste and Co-products

In 2023, we increased the percentage of recycled waste per tonne produced by approximately 11%. This improvement resulted from circular economy pathways to transform industrial waste into co-products that can be used by other industries, such as cement, chemical, steel and automobile.

More than **1.1 million** tonnes of waste recycled

63,000 tonnes of waste foundry sand used in construction, landscape restoration, and by the cement and ceramics industries

More than **164,000** tonnes of co-products used as raw material by other industries

R\$29 million in co-product revenue



AIR EMISSIONS

In 2023, we invested R\$26.1 million to mitigate the impact of our sites' air emissions. The main initiatives included expanding the air quality monitoring network and replacing emission control systems with more efficient equipment. As a result, we reduced our particulate matter emissions by 18% compared to the previous year.



reduction in particulate matter emissions





ENERGY AND CO2 EMISSIONS

Three strategic routes help us manage the decarbonization of our production process:

Energy efficiency – Reduce energy consumption in our sites through the use of more efficient equipment, heat reuse and thermal conservation.

Alternative fuels – Expand the use of alternative fuels based on studies and investigations, such as replacing mineral coke with biomass briquettes.

Innovation – Evaluate and develop low carbon emission processes with superior economic results.

Our key emissions reduction measures include:

- Energy efficiency projects.
- Use of recycled coke, which has a lower carbon intensity than mineral coke and prevented the emission of 5,110 tonnes of CO₂ equivalent in 2023.
- 82% of the energy consumed in the Betim site (BR) has I-REC, an international certificate that tracks and proves the generation of energy through renewable sources, which enabled us to offset 6,000 tonnes of CO₂. In 2024, 100% of the energy included in the contract will come from renewable sources.
- Our power purchasing agreement in Mexico has a CO₂ emissions rate 10.2% lower than energy from the national grid.





.07 CREDITS

Coordination Investor Relations department	Tupy on social me
Materiality, standards consulting, writing and editing Editora Contadino	company/tupy/
Graphic design, layout and infographics Multi Design	_company/mwmr _company/shifttad
Translation Claudia Gustavsen	
Photos Rafael Richartz and Tupy	_MWM Engines _MWM Generator
Diversity Census Diversitera	_ShiftT Accelerato
Tupy S.A. Rua Albano Schmidt, 3.400 Joinville (SC) – Brazil	_TupySA _MWM Engines

+55 (47) 4009-8181 <u>www.tupy.com.br</u> Investor Relations: <u>https://ri.tupy.com.br/en/</u>

F _MWM Engines _MWM Generators



upy on social media

.company/mwmmotoresegeradores/ .company/shifttaceleradora/

MWM Generators

ShiftT Accelerator

_MWM Generators





